HL Paper 2

Chemical kinetics involves an understanding of how the molecular world changes with time.

A catalyst provides an alternative pathway for a reaction, lowering the activation energy, Ea.

Sketch graphical representations of the following reactions, for X \rightarrow products.

For the reaction below, consider the following experimental data.

$2\mathrm{ClO}_2(\mathrm{aq}) + 2\mathrm{OH}^-(\mathrm{aq}) ightarrow \mathrm{ClO}_3^-(\mathrm{aq}) + \mathrm{ClO}_2^-(\mathrm{aq}) + \mathrm{H}_2\mathrm{O}(\mathrm{l})$
--

Experiment	Initial [ClO ₂ (aq)] / mol dm ⁻³	Initial [OH ⁻ (aq)] / mol dm ⁻³	Initial rate / mol dm ⁻³ s ⁻¹
1	1.00×10 ⁻¹	1.00×10 ⁻¹	2.30×10 ⁻¹
2	5.00×10 ⁻²	1.00×10 ⁻¹	5.75×10 ⁻²
3	5.00×10 ⁻²	3.00×10 ⁻²	1.73×10 ⁻²

Another reaction involving OH⁻ (aq) is the base hydrolysis reaction of an ester.

 $\rm CH_3COOCH_2CH(aq) + OH^-(aq) \rightarrow CH_3COO^-(aq) + CH_3CH_2OH(aq)$

A two-step mechanism has been proposed for the following reaction.

a. (i) Define the term rate of reaction.

[4]

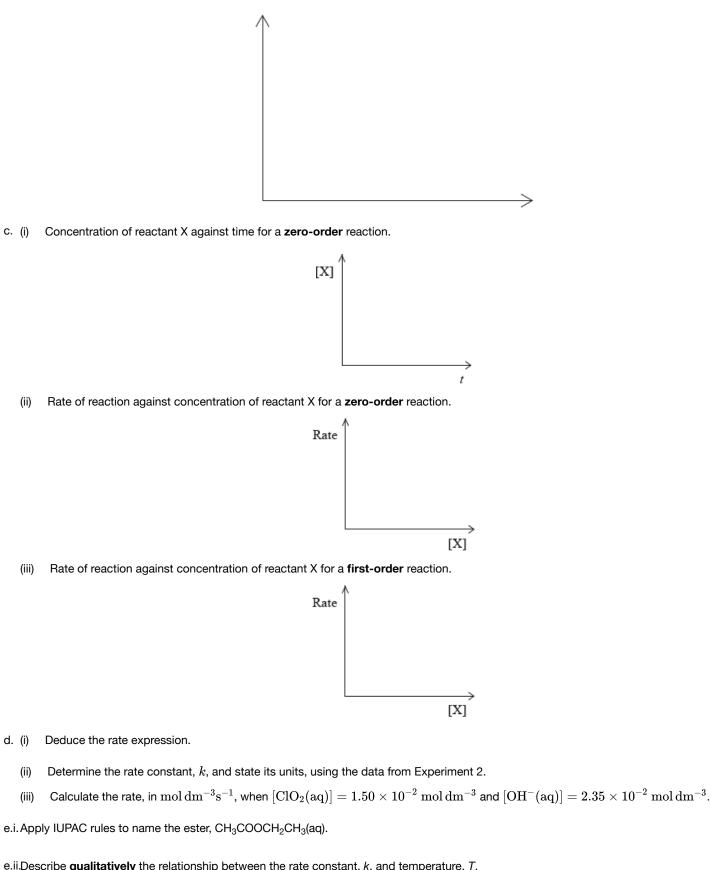
(ii) Temperature and the addition of a catalyst are two factors that can affect the rate of a reaction. State **two** other factors.

(iii) In the reaction represented below, state **one** method that can be used to measure the rate of the reaction.

$$\mathrm{ClO}_3^-(\mathrm{aq}) + 5\mathrm{Cl}^-(\mathrm{aq}) + 6\mathrm{H}^+(\mathrm{aq})
ightarrow 3\mathrm{Cl}_2(\mathrm{aq}) + 3\mathrm{H}_2\mathrm{O}(\mathrm{l})$$

b. (i) Define the term *activation energy*, $E_{\rm a}$.

(ii) Sketch the **two** Maxwell–Boltzmann energy distribution curves for a fixed amount of gas at two different temperatures, T_1 and T_2 ($T_2 > T_1$). Label **both** axes.



[5]

[3]

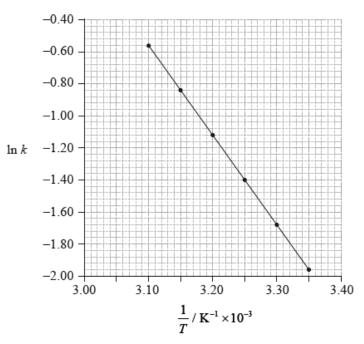
e.ii.Describe **qualitatively** the relationship between the rate constant, *k*, and temperature, *T*.

e.iiiThe rate of this reaction was measured at different temperatures and the following data were recorded.

[4]

[1]

[1]



Using data from the graph, determine the activation energy, $E_{\rm a}$, correct to three significant figures and state its units.

f.i. Deduce the overall equation for the reaction.

f.ii. Deduce the rate expression for each step.

Step 1:

Step 2:

Consider the following list of organic compounds.

Compound 1: $CH_3CH_2CH(OH)CH_3$ Compound 2: $CH_3CH_2COCH_3$ Compound 3: $CH_3CH_2CH_2OH$ Compound 4: $CH_3CH_2CH_2CHO$

a. Apply IUPAC rules to state the names of the four compounds.

[4]

[1]

[2]

Compound	Name
CH ₃ CH ₂ CH(OH)CH ₃	
CH ₃ CH ₂ COCH ₃	
CH ₃ CH ₂ CH ₂ OH	
CH ₃ CH ₂ CH ₂ CHO	

b. (i) Define the term *structural isomers*.

[2]

- (ii) Identify the two compounds in the list that are structural isomers of each other.
- c. (i) Determine the organic product formed when each of the compounds is heated under reflux with excess acidified potassium dichromate(VI). [5]

If no reaction occurs write NO REACTION in the table.

Compound	Organic product
CH ₃ CH ₂ CH(OH)CH ₃	
CH ₃ CH ₂ COCH ₃	
CH ₃ CH ₂ CH ₂ OH	
CH ₃ CH ₂ CH ₂ CHO	

(ii) Describe the colour change during the reactions that occur in part (i).

f. (i) Pentanoic acid reacts with ethanol. State the structural formula of the organic product and the name of the functional group it contains. [3]

⁽ii) State the type of reaction in part (i).

The compound $C_4H_7Cl\mbox{ can exhibit stereoisomerism.}$

The reaction between bromoethane, CH_3CH_2Br , and potassium cyanide is an example of a nucleophilic substitution reaction.

a.i. Draw the structural formulas of the two geometrical isomers of 1-chloro-but-2-ene.	[2]
a.ii.Explain why 1-chloro-but-2-ene shows geometrical isomerism.	[1]
a.iiiDraw the structural formula of one isomer of C_4H_7Cl that shows optical isomerism and identify the chiral carbon atom with an asterisk (*).	[2]
c.i. State whether this reaction is $S_N 1$ or $S_N 2$.	[1]
c.ii.Explain the mechanism of the reaction using curly arrows to represent the movement of electron pairs.	[4]
c.iiiThe organic product obtained in part (c) (ii) can be reduced to form an amine. State an equation for the reaction, naming the catalyst involved.	[2]

Nitrogen and silicon belong to different groups in the periodic table.

Draw the Lewis structures, state the shapes and predict the bond angles for the following species.

Consider the molecule $HCONH_2$.

a.i. Distinguish in terms of electronic structure, between the terms group and period.	[2]
a.ii.State the maximum number of orbitals in the $n=2$ energy level.	[1]
b.i. ${ m SiF}_6^{2-}$	[3]
b.ii NO_2^+	[3]
d. Explain, using diagrams, why NO_2 is a polar molecule but CO_2 is a non-polar molecule.	[3]
f.ii. Explain the term hybridization.	[1]
f.iii.Describe how σ and π bonds form.	[2]
f.iv.State the type of hybridization of the carbon and nitrogen atoms in $\mathrm{HCONH}_2.$	[2]

The time taken to produce a certain amount of product using different initial concentrations of C_4H_9Br and NaOH is measured. The results are shown in the following table.

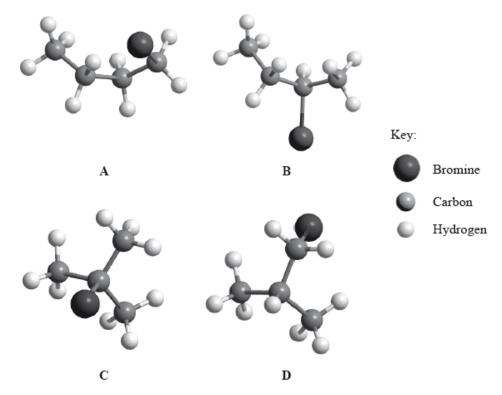
Reaction	[C4H9Br] / 10 ⁻² mol dm ⁻³	[NaOH] / 10 ⁻³ mol dm ⁻³	<i>t</i> / s
Α	1.0	2.0	46
В	2.0	2.0	23
С	2.0	4.0	23

a.i. Outline three features of a homologous series.	[3]
a.ii.Describe a test to distinguish but-2-ene from butane, including what is observed in each case.	[2]
a.iii2-bromobutane can be produced from but-2-ene. State the equation of this reaction using structural formulas.	[1]
a.ivState what is meant by the term stereoisomers.	[1]
a.v.Explain the existence of geometrical isomerism in but-2-ene.	[2]
c.i. Deduce the order of reaction with respect to $ m C_4H_9Br$ and NaOH, using the data above.	[3]

 $\mathrm{C}_{4}\mathrm{H}_{9}\mathrm{Br}$

NaOH: [1] c.ii.Deduce the rate expression. [1] c.iiiBased on the rate expression obtained in (c) (ii) state the units of the rate constant, k. [1] d.iiHalogenalkanes can react with NaOH via S_N1 and S_N2 type mechanisms. Explain why C₄H₉Br reacts via the mechanism described in (d) (i). [1] d.iiIdentify the rate-determining step of this mechanism. [1]

a. Below are four structural isomers with molecular formula C_4H_9Br . State the name of each of the isomers a, b, c and D. [4]



b.i.Identify the isomer(s) which will react with aqueous sodium hydroxide almost exclusively by an $S_N 1$ mechanism. State the meaning of the [2] symbols in the term $S_N 1$ mechanism.

b.i	i. Using the formula RBr to represent a bromoalkane, state an equation for the rate determining step of this $ m S_N1$ reaction.	[1]
b.i	illdentify one isomer that will react with aqueous sodium hydroxide almost exclusively by an $ m S_N2$ mechanism. Draw the mechanism for this	[4]
	reaction using curly arrows to represent the movement of electron pairs. Include the structural formulas of the transition state and the organic	
	product.	
c.	State and explain how the rates of the reactions in parts (b) (i) and (b) (iii) are affected when the concentration of the sodium hydroxide is	[2]
	doubled.	
d.	State and explain how the rate of reaction of 1-bromobutane with sodium hydroxide compares with that of 1-chlorobutane with sodium	[2]
	hydroxide.	

e. Identify the isomer of C₄H₉Br that can exist as stereoisomers. Outline how a polarimeter will distinguish between the isomers, and how their [5] physical and chemical properties compare.

[3]

Ethanol has many industrial uses.

a. State an equation for the formation of ethanol from ethene and the necessary reaction conditions.

Equation:

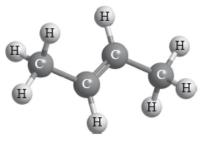
Conditions:

b.i.Define the term average bond enthalpy.	[2]
b.iiEthanol can be used as a fuel. Determine the enthalpy of combustion of ethanol at 298 K, in $kJ { m mol}^{-1}$, using the values in table 10 of the data	[4]
booklet, assuming all reactants and products are gaseous.	
c. Students can also measure the enthalpy of combustion of ethanol in the laboratory using calorimetry. Suggest the major source of systematic	[1]
error in these procedures.	
d. State the equation for the acid-catalysed reaction of ethanol with propanoic acid and state the name of the organic product.	[2]
Equation:	
Name of the organic product:	
e.i. A polyester can be formed when ethane-1,2-diol reacts with benzene-1,4-dicarboxylic acid.	[2]
Deduce the structure of the repeating unit and state the other product formed. Repeating unit:	
Other product:	
e.ii.State the type of polymerization that occurs.	[1]
f.i. The standard enthalpy change of combustion, $\Delta H_{ m c}^{\Theta}$, of propanoic acid is $-1527~{ m kJmol^{-1}}$. Determine the standard enthalpy change of	[4]
formation of propanoic acid, in ${ m kJmol}^{-1}$, using this information and data from table 12 of the data booklet.	
f.ii. Deduce, giving a reason, the sign of the standard entropy change of the system for the formation of propanoic acid from its elements.	[2]

Geometrical isomerism and optical isomerism are two sub-groups of stereoisomerism in organic chemistry.

Compound **P** has the following three-dimensional structure. **P** also has geometrical isomers.

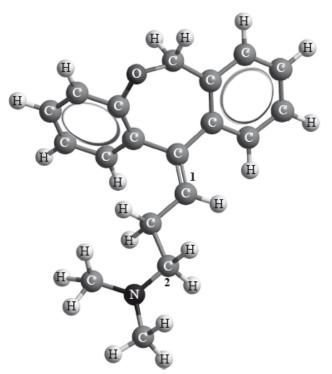
g. Identify three allotropes of carbon and describe their structures.



[4]

Menthol can be used in cough medicines. The compound contains C, H and O only.

- a. Describe what is meant by the term stereoisomers.
- b. Geometrical isomers have different physical properties and many drugs, such as doxepin (which has antidepressant properties), have [1]
 geometrical isomers.



Example of a geometrical isomer of doxepin

For each of the carbon atoms labelled **1** and **2** in doxepin, deduce the type of hybridization involved (sp, sp² or sp³).

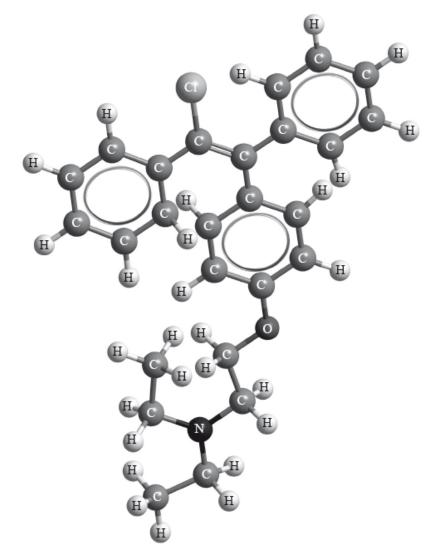
1:

2:

c. Clomifene, a fertility drug, whose three-dimensional structure is represented below, also has geometrical isomers.

[1]

[1]



Identify the name of **one** functional group present in clomifene.

d.i.Draw any two other isomers of P .	[2]
d.iiApply IUPAC rules to state the names of all the straight-chain isomers of compounds of molecular formula C_4H_8 (including P).	[2]
d.iiiState the structural formula of the organic products, Q, R, S and T, formed in the following reactions.	[4]

Q:

 $\begin{array}{ccc} \text{CH}_3\text{CH}=\text{CHCH}_3 & \xrightarrow{(1) \text{ concentrated}} \\ & \begin{array}{c} H_2\text{SO}_4(\text{aq}) \\ \hline & \end{array} & \\ & \begin{array}{c} (2) & H_2\text{O}(1) \end{array} & \\ & \end{array} & \\ & R: \end{array}$

 $CH_3CH=CHCH_3 + Br_2(aq) \longrightarrow S$ S:

 $Q + OH^{-}(aq) \longrightarrow T$

T:

d.ivSuggest **one** suitable mechanism for the reaction of **Q** with aqueous sodium hydroxide to form **T**, using curly arrows to represent the movement [4] of electron pairs.

d.vState the structural formula of the organic product formed, U, when R is heated under reflux with acidified potassium dichromate(VI).	[1]
d.viApply IUPAC rules to state the name of this product, U.	[1]
e.i. When a $6.234 imes 10^{-2}$ g of the compound was combusted, $1.755 imes 10^{-1}$ g of carbon dioxide and $7.187 imes 10^{-2}$ g of water were produced.	[4]
Determine the molecular formula of the compound showing your working, given that its molar mass is $M=156.30~{ m gmol}^{-1}.$	
e.ii.Menthol occurs naturally and has several isomers. State the structural feature of menthol which is responsible for it having enantiomers.	[1]
e.iiiState the instrument used to distinguish between each of the two enantiomers, and how they could be distinguished using this instrument.	[1]
e.ivCompare the physical and chemical properties of enantiomers.	[2]

Physical properties:

The standard electrode potential for a half-cell made from iron metal in a solution of iron(II) ions, $Fe^{2+}(aq)$, has the value -0.45 V.

Consider the following table of standard electrode potentials.

	<i>E</i> [●] / V
$Fe^{2+}(aq) + 2e^{-} \rightleftharpoons Fe(s)$	-0.45
$\operatorname{Sn}^{2+}(\operatorname{aq}) + 2e^{-} \rightleftharpoons \operatorname{Sn}(s)$	-0.14
$H^+(aq) + e^- \rightleftharpoons \frac{1}{2}H_2(g)$	0.00
$\operatorname{Sn}^{4+}(\operatorname{aq}) + 2e^{-} \rightleftharpoons \operatorname{Sn}^{2+}(\operatorname{aq})$	+0.15
$\mathrm{Fe}^{3+}(\mathrm{aq}) + \mathrm{e}^{-} \rightleftharpoons \mathrm{Fe}^{2+}(\mathrm{aq})$	+0.77
$Ag^+(aq) + e^- \rightleftharpoons Ag(s)$	+0.80
$\frac{1}{2}$ Br ₂ (l) + e ⁻ \rightleftharpoons Br ⁻ (aq)	+1.07

From the list above:

An acidified solution of potassium dichromate is often used as an oxidizing agent in organic chemistry. During the oxidation reaction of ethanol to ethanal the dichromate ion is reduced to chromium(III) ions according to the following **unbalanced** half-equation.

$$\mathrm{Cr}_2\mathrm{O}_7^{2-}(\mathrm{aq}) + \mathrm{H^+}(\mathrm{aq}) + \mathrm{e^-} o \mathrm{Cr}^{3+}(\mathrm{aq}) + \mathrm{H_2O}(\mathrm{l})$$

Sodium metal can be obtained by the electrolysis of molten sodium chloride.

a.i. Define standard electrode potential.	[2]
a.ii.Explain the significance of the minus sign in $-0.45~{ m V}.$	[1]
b.i.State the species which is the strongest oxidizing agent.	[1]

b.iiDeduce which species can reduce
$$m Sn^{4+}(aq)$$
 to $m Sn^{2+}(aq)$ but will not reduce $m Sn^{2+}(aq)$ to Sn(s) under standard conditions. [1]

b.iiiDeduce which species can reduce $\mathrm{Sn}^{2+}(\mathrm{aq})$ to Sn(s) under standard conditions.

c.i. Draw a labelled diagram of a voltaic cell made from an Fe (s) / Fe²⁺ (aq) half-cell connected to an Ag(s) / Ag⁺ (aq) half-cell operating under [5] standard conditions. In your diagram identify the positive electrode (cathode), the negative electrode (anode) and the direction of electron flow in the external circuit.

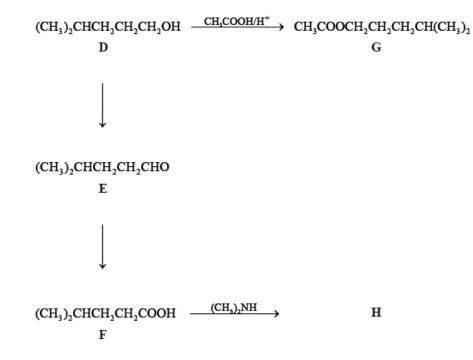
c.ii.Deduce the equation for the chemical reaction occurring when the cell in part (c) (i) is operating under standard conditions and calculate the [2] voltage produced by the cell.

d.i.Describe the colour change that will be observed in the reaction.

[1]

d.iiDeduce the oxidation number of chromium in $ m Cr_2O_7^{2-}$.	[1]
d.iiiState the balanced half-equation for the reduction of dichromate ions to chromium(III) ions.	[1]
d.ivDeduce the half-equation for the oxidation of ethanol to ethanal and hence the overall redox equation for the oxidation of ethanol to ethanal by acidified dichromate ions.	[3]
d.vExplain why it is necessary to carry out the reaction under acidic conditions.	[1]
d.videntify the organic product formed if excess potassium dichromate is used and the reaction is carried out under reflux.	[1]
e.i. Explain why it is very difficult to obtain sodium from sodium chloride by any other method.	[2]
e.ii.Explain why an aqueous solution of sodium chloride cannot be used to obtain sodium metal by electrolysis.	[2]

Consider the following reactions.



b.i.State the IUPAC names of each of the compounds, **D**, **E**, **F** and **G**.

D:

E:

F:

G:

b.iiiState the reagents and reaction conditions used to convert **D** to **E** and **D** to **F** directly.

b.ivDiscuss the volatility of ${\bf E}$ compared to ${\bf F}.$

[2]

[2] [3] Two groups of students (Group A and Group B) carried out a project* on the chemistry of some group 7 elements (the halogens) and their compounds.

* Adapted from J Derek Woollins, (2009), Inorganic Experiments and Open University, (2008), Exploring the Molecular World.

In this project the students explored several aspects of the chemistry of the halogens. In the original preparation of ICI(I), they observed the yellowgreen colour of chlorine gas, Cl₂(g), reacting with solid iodine, l₂(s).

e. When iodine reacts with excess chlorine, ICl_3 can form. Deduce the Lewis (electron dot) structure of ICl_3 and ICl_2^- and state the name of the [4] shape of each species.

	ICl ₃	ICl ₂ ⁻
Lewis structure		
Name of shape		

f.i. State the **full** electron configuration of iodine (Z = 53).

f.iii.One important use of chlorine is in the synthesis of poly(chloroethene), PVC. Identify the monomer used to make PVC and state one of the uses [2]

of PVC.

Monomer:

Use:

Oxidation and reduction can be defined in terms of electron transfer or oxidation numbers.

A reactivity series can be experimentally determined by adding the metals W, X, Y and Z to solutions of these metal ions. The following reactions were

observed:

$$egin{aligned} &\mathrm{W}^{2+}(\mathrm{aq}) + \mathrm{X}(\mathrm{s}) o \mathrm{W}(\mathrm{s}) + \mathrm{X}^{2+}(\mathrm{aq}) \ &\mathrm{Y}(\mathrm{s}) + \mathrm{W}^{2+}(\mathrm{aq}) o \mathrm{Y}^{2+}(\mathrm{aq}) + \mathrm{W}(\mathrm{s}) \end{aligned}$$

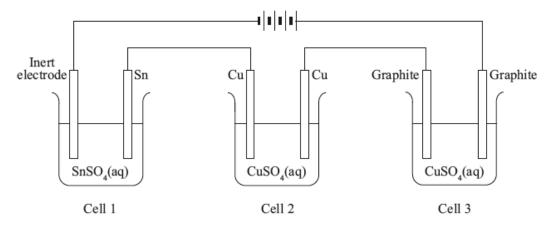
[1]

$$egin{aligned} &{
m Z}^{2+}({
m aq})+{
m W}({
m s}) o {
m Z}({
m s})+{
m W}^{2+}({
m aq})\ &{
m Y}({
m s})+{
m X}^{2+}({
m aq}) o {
m Y}^{2+}({
m aq})+{
m X}({
m s}) \end{aligned}$$

A student carries out the electrolysis of aqueous potassium iodide, KI, using inert electrodes.

Three electrolytic cells were set up in series (one cell after the other), as shown below.

All of the solutions had a concentration of $1.00 \ {
m mol} \ {
m dm}^{-3}$.



- a. Alcohols with the molecular formula C_4H_9OH occur as four structural isomers. Three of the isomers can be oxidized with acidified potassium [9] dichromate solution to form compounds with the molecular formula C_4H_8O .
 - (i) Deduce the half-equation for the oxidation of the alcohol C_4H_9OH .
 - (ii) Deduce the overall equation for the redox reaction.

(iii) Two of the isomers with the molecular formula C_4H_9OH can be oxidized further to form compounds with the molecular formula $C_4H_8O_2$. Deduce the structural formulas of these two isomers.

(iv) One isomer cannot be oxidized by acidified potassium dichromate solution.

Deduce its structural formula, state its name and identify it as a primary, secondary or tertiary alcohol.

Name:

Alcohol:

(v) All isomers of the alcohol C_4H_9OH undergo complete combustion. State an equation for the complete combustion of C_4H_9OH .

(ii) A voltaic cell is made by connecting a half-cell of X in $XCl_2(aq)$ to a half-cell of Z in $ZCl_2(aq)$. Deduce the overall equation for the reaction taking place when the cell is operating.

(iii) The standard electrode potential for $Z^{2+}(aq) + 2e^- \rightleftharpoons Z(s)$ is +0.20 V. State which species is oxidized when this half-cell is connected to a standard hydrogen electrode.

(iv) Describe the standard hydrogen electrode including a fully labelled diagram.

c. (i) State the half-equation for the reaction that occurs at each electrode.

Positive electrode (anode):

Negative electrode (cathode):

- (ii) Suggest, giving a reason, what would happen if the electrodes were changed to aluminium.
- d. (i) Determine the mass of copper produced at one of the electrodes in cell 2 if the tin electrode in cell 1 decreased in mass by 0.034 g. [6]

(ii) Compare the colour and the pH of the solutions in cells 2 and 3 after the current has been flowing for one hour.

(iii) Explain your answer given for part (d) (ii).

Colour:

pH:

Some of the most important processes in chemistry involve acid-base reactions.

a.i. Calculate the $K_{\rm a}$ value of benzoic acid, C_6H_5COOH , using Table 15 in the Data Booklet.

[4]

a.ii.Based on its $K_{\rm a}$ value, state and explain whether benzoic acid is a strong or weak acid.

a.iiiDetermine the hydrogen ion concentration and the pH of a $0.010 \text{ mol dm}^{-3}$ benzoic acid solution. State **one** assumption made in your [4]

calculation.

Bromomethane was used as a pesticide until it was found to be ozone-depleting.

a. State the equation for the reaction between methane and bromine to form bromomethane.	[1]
b.i.Explain, using equations, the complete free-radical mechanism for the reaction of methane with bromine, including necessary reaction	[4]
conditions.	
b.iiBromomethane reacts with aqueous sodium hydroxide. State the organic product of this reaction.	[1]
c. Explain why the rate of the reaction between iodomethane, $ m CH_3I$, and NaOH(aq) is faster than the rate of the reaction between $ m CH_3Br$ and	[2]
NaOH(aq).	
d.i.Bromine can be produced by the electrolysis of molten sodium bromide.	[2]
Deduce the half-equation for the reaction at each electrode.	
Positive electrode (anode):	
Negative electrode (cathode):	
d.iiPredict the products formed at the electrodes during the electrolysis of concentrated aqueous sodium bromide.	[2]
Positive electrode (anode):	

Negative electrode (cathode):

e. Bromine reacts with aqueous sodium iodide.

 $\mathrm{Br}_2(\mathrm{aq}) + 2\mathrm{NaI}(\mathrm{aq})
ightarrow \mathrm{I}_2(\mathrm{aq}) + 2\mathrm{NaBr}(\mathrm{aq})$

Identify the oxidizing agent in this reaction.

f.i. Define the term standard electrode potential, $E^{\Theta}.$

f.ii. Draw a labelled diagram for the voltaic cell in which the following reaction occurs.

 $\mathrm{Mg}(\mathrm{s}) + \mathrm{Cu}^{2+}(\mathrm{aq})
ightarrow \mathrm{Mg}^{2+}(\mathrm{aq}) + \mathrm{Cu}(\mathrm{s})$

Include in your answer the direction of electron flow and the polarity of the electrodes.

f.iii.A student measures a voltage of 2.65 V in the voltaic cell formed between magnesium and copper half-cells using a digital voltmeter. [2]

State the random uncertainty of this value, in V, and the number of significant figures in the answer.

[2]

[1]

[1]

[4]

Random uncertainty:

Significant figures:

f.iv.Outline how the student can reduce the random error in her results.

g. Determine the standard enthalpy change of formation, $\Delta H_{\rm f}^{\Theta}$, of NaCl(s), in kJ mol⁻¹, using a Born-Haber cycle and tables 7, 10 and 13 of the [4] data booklet. The standard enthalpy change of atomization (standard enthalpy change of sublimation), $\Delta H_{\rm at}^{\Theta}$, of Na(s) is +108 kJ mol⁻¹.

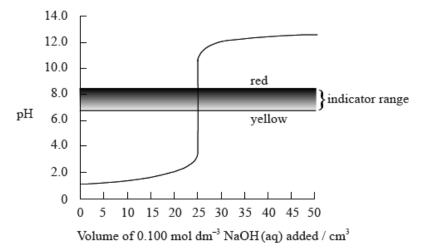
The pK_a value for propanoic acid is given in Table 15 of the Data Booklet.

a.i. State the equation for the reaction of propanoic acid with water.

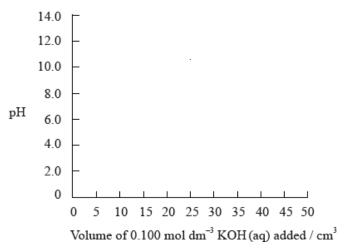
[1]

a.ii.Calculate the hydrogen ion concentration (in $m mol\,dm^{-3}$) of an aqueous solution of $0.100~
m mol\,dm^{-3}$ propanoic acid. [2]

b. The graph below shows a computer simulation of a titration of 25.0 cm^3 of $0.100 \text{ mol dm}^{-3}$ hydrochloric acid with $0.100 \text{ mol dm}^{-3}$ sodium [3] hydroxide and the pH range of phenol red indicator.



Sketch the graph that would be obtained for the titration of 25.0 cm^3 of $0.100 \text{ mol} \text{ dm}^{-3}$ propanoic acid with $0.100 \text{ mol} \text{ dm}^{-3}$ potassium hydroxide using bromophenol blue as an indicator. (The pH range of bromophenol blue can be found in Table 16 of the Data Booklet).



Consider the structure and bonding in $MgCl_2$ and PCl_5 .

For each of the species PBr_3 and SF_6 :

b.i.State and explain the difference in the electrical conductivity in the liquid state of the two chlorides.

- c. (i) deduce the Lewis structure.
 - (ii) predict the shape and bond angle.
 - (iii) predict and explain the molecular polarity.

	PBr ₃		SF ₆
(i)	Lewis structure:	(i)	Lewis structure:
(ii)	Shape:	(ii)	Shape:
	Bond angle:		Bond angle:
(iii)	Polarity:	(iii)	Polarity:
	-		-
	Explanation:		Explanation:

d.i.Compare the formation of sigma (σ) and pi (π) bonds between the carbon atoms in a molecule of ethyne.

[2]

[3]

[8]

Esters and amides can be produced by condensation reactions.

Under certain conditions but-2-ene can react with water to form butan-2-ol.

a.i. State the names of two organic compounds required to produce ethyl methanoate and state suitable reaction conditions.
a.ii.Deduce the structure of the simplest repeating unit of the polymer formed from the reaction between 1,6-diaminohexane and hexane-1,6-dioic
a.id and state one use of this product.

b.iiiState and explain how the rate of step II would differ if 2-chlorobutane was used instead of 2-bromobutane.

[1]

[5]

In an experiment conducted at 25.0 °C, the initial concentration of propanoic acid and methanol were $1.6 \text{ mol } dm^{-3}$ and $2.0 \text{ mol } dm^{-3}$ respectively. Once equilibrium was established, a sample of the mixture was removed and analysed. It was found to contain $0.80 \text{ mol } dm^{-3}$ of compound **X**.

- a. Two compounds, A and D, each have the formula $C_4H_9Cl.$
 - Compound **A** is reacted with dilute aqueous sodium hydroxide to produce compound **B** with a formula of $C_4H_{10}O$. Compound **B** is then oxidized with acidified potassium
 - manganate(VII) to produce compound C with a formula of C_4H_8O . Compound C resists further oxidation by acidified potassium manganate(VII).
 - Compound **D** is reacted with dilute aqueous sodium hydroxide to produce compound **E** with a formula of $C_4H_{10}O$. Compound **E** does not react with acidified potassium manganate(VII).
 - Deduce the structural formulas for compounds A, B, C, D and E.
 - A:
 - B:
 - C:
 - D:
 - E:
- b. Deduce an equation for the reaction between propanoic acid and methanol. Identify the catalyst and state the name of the organic compound, [4]
 - X, formed.

c.i. Calculate the concentrations of the other three species present at equilibrium.	[3]
c.ii.State the equilibrium constant expression, $K_{ m c}$, and calculate the equilibrium constant for this reaction at 25.0 °C.	[2]
d.i.2-chloro-3-methylbutane reacts with sodium hydroxide via an $ m S_N2$ mechanism. Explain the mechanism by using curly arrows to represent the	[4]
movement of electron pairs.	
d.iiExplain why the hydroxide ion is a better nucleophile than water.	[2]

d.iii1-chlorobutane can be converted to a pentylamine via a two stage process. Deduce equations for each step of this conversion including any [5]

catalyst required and name the organic product produced at each stage.

$$\mathrm{C_2H_4(g)} + \mathrm{H_2(g)}
ightarrow \mathrm{C_2H_6(g)}$$

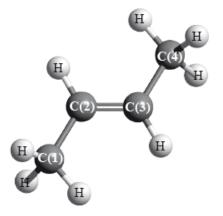
John used the average bond enthalpies from Table 10. Marit used the values of enthalpies of combustion from Table 12.

- b. Determine the value for the enthalpy of hydrogenation of ethene using the values for the enthalpies of combustion of ethene, hydrogen and [2]
 ethane given in Table 12.
- c. Suggest **one** reason why John's answer is slightly less accurate than Marit's answer and calculate the percentage difference. [2]

An acidic sample of a waste solution containing Sn²⁺(aq) reacted completely with K₂Cr₂O₇ solution to form Sn⁴⁺(aq).

a.v.ldentify one organic functional group that can react with acidified $K_2Cr_2O_7(aq)$.	[1]
b.i. Corrosion of iron is similar to the processes that occur in a voltaic cell. The initial steps involve the following half-equations:	[1]
$Fe^{2+}(aq) + 2e^{-} \rightleftharpoons Fe(s)$	
$\frac{1}{2}O_2(g) + H_2O(I) + 2e^- \rightleftharpoons 2OH^-(aq)$	
Calculate E^{θ} , in V, for the spontaneous reaction using section 24 of the data booklet.	
b.ii.Calculate the Gibbs free energy, ΔG^{θ} , in kJ, which is released by the corrosion of 1 mole of iron. Use section 1 of the data booklet.	[2]
b.iiiExplain why iron forms many different coloured complex ions.	[3]
c. Zinc is used to galvanize iron pipes, forming a protective coating. Outline how this process prevents corrosion of the iron pipes.	[1]

But-2-ene is a straight-chain alkene with formula C_4H_8 . The molecule contains both σ and π bonds.



The polymerization of the alkenes is one of the most significant reactions of the twentieth century.

- a. (i) Explain the formation of the π bond.
 - (ii) For each of the carbon atoms, C(1) and C(2), identify the type of hybridization shown.

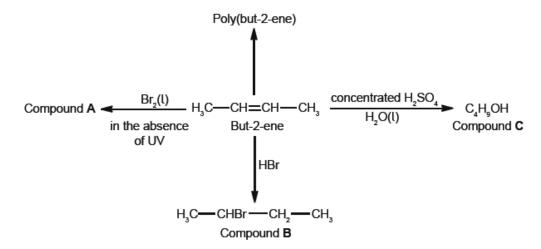
C(1):

C(2):

b. But-2-ene shows geometrical isomerism. Draw the structural formula and state the name of the other geometrical isomer.	[2]
c. Identify the structural formula of an isomer of but-2-ene which does not decolourize bromine water, Br ₂ (aq).	[1]
d. (i) Outline two reasons why the polymers of the alkenes are of economic importance.	[6]
(ii) State the type of polymerization reaction shown by the alkene in part (a).	
(iii) Deduce the structure of the resulting polymer showing three repeating units.	

(iv) Explain why monomers are often gases or volatile liquids, but polymers are solids.

Some reactions of but-2-ene are given below.



But-2-ene can exist as two geometrical isomers. Cis-trans is a form of stereoisomerism.

a.i. Deduce the full structural formula of compound A.	[1]
a.ii.Apply IUPAC rules to name compound A.	[1]
a.iiiDescribe the colour change observed when excess but-2-ene reacts with bromine to form compound A.	[1]
b. (i) Outline two reasons why the polymerization of alkenes is of economic importance.	[3]

c.i. Compound C, C_4H_9OH , can also be formed by reacting compound B, $CH_3CHBrCH_2CH_3$, with aqueous potassium hydroxide. This reaction	ı [4]
proceeds by both $ m S_N1$ and $ m S_N2$ mechanisms. Explain the $ m S_N2$ mechanism, using curly arrows to represent the movement of electron pairs.	
c.ii.Explain why the hydroxide ion is a better nucleophile than water.	[2]

e.	Compound ${f C}, C_4 H_9 OH$, can be oxidized by acidified potassium dichromate(VI) to form compound ${f F}.$	[2]

(i) State the name of the functional group present in compound ${\bf F}.$

(ii) Deduce the structural formula of an alcohol which is a structural isomer of compound **C** and **cannot** be oxidized by acidified potassium dichromate(VI).

f. Explain why but-2-ene is more volatile than compound C .	[2]
g. Deduce the equation for the complete combustion of compound C .	[1]
h.i. Define the term stereoisomers.	[1]
h.ii.State the conditions needed for a compound to show cis-trans.	[2]
h.iiiDraw the structures of the two geometrical isomers of but-2-ene, clearly identifying each as cis or trans.	[2]

In some countries, ethanol is mixed with gasoline (petrol) to produce a fuel for cars called gasohol.

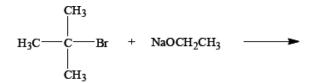
Deduce a two-step synthesis for each of the following conversions. For each step, state the structural formulas of all reactants and products and state the conditions used in the reactions.

[2]

[2]

[3]

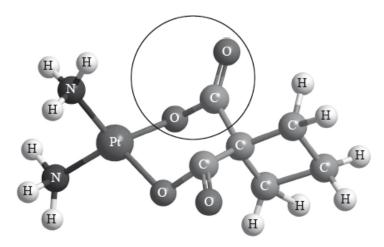
- b.i.Ethanol to ethyl ethanoate.
- b.iiPropene to propanone.
- c. The reagents used in an elimination reaction are shown below.



Explain the mechanism of this reaction using curly arrows to represent the movement of electron pairs.

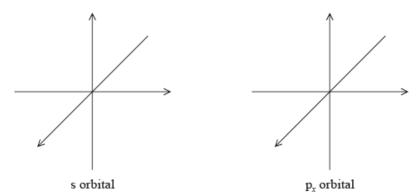
d.i.Describe geometrical isomerism.	[1]
d.iiDraw the geometrical isomers of but-2-ene.	[2]
d.iiiDraw the two enantiomers of butan-2-ol.	[2]

Carboplatin used in the treatment of lung cancer has the following three-dimensional structure.



Elemental platinum has electrons occupying s, p, d and f atomic orbitals.

- a. Identify the name of the functional group circled in the structure of carboplatin. [1]
- b. State the type of bonding between platinum and nitrogen in carboplatin.
- c.i. Draw the shape of an s orbital and a p_x orbital. Label the x, y and z axes on each diagram.



c.ii.State the maximum number of orbitals in the n = 4 energy level.

- d. A number of ruthenium-based anti-cancer drugs have also been developed. State the full electron configuration of the ruthenium(II) ion, Ru^{2+} . [1]
- e. Iron is in the same group in the periodic table as ruthenium.

Construct the orbital diagram (using the arrow-in-box notation) for iron, showing the electrons in the n = 3 and n = 4 energy levels only and label each sub-level on the diagram.

[1]

[1]

[1]

[2]

Consider the following sequence of reactions.

$$\operatorname{RCH}_3 \xrightarrow{reaction1} \operatorname{RCH}_2 \operatorname{Br} \xrightarrow{reaction2} \operatorname{RCH}_2 \operatorname{OH}$$

 RCH_{3} is an unknown alkane in which R represents an alkyl group.

All the isomers can by hydrolysed with aqueous sodium hydroxide solution. When the reaction of one of these isomers, X, was investigated the

following kinetic data were obtained.

Experiment	Initial [X] / moldm ⁻³	Initial [OH ⁻] / moldm ⁻³	Initial rate of reaction / mol dm ⁻³ min ⁻¹
1	2.0×10 ⁻²	2.0×10^{-2}	4.0×10 ⁻³
2	2.0×10 ⁻²	4.0×10 ⁻²	4.0×10 ⁻³
3	4.0×10 ⁻²	4.0×10 ⁻²	8.0×10 ⁻³

a.	The	alkane contains 82.6% by mass of carbon. Determine its empirical formula, showing your working.	[3]
b.	A 1.0	00 g gaseous sample of the alkane has a volume of 385 cm ³ at standard temperature and pressure. Deduce its molecular formula.	[2]
c.	State	e the reagent and conditions needed for reaction 1.	[2]
d.	Read	ction 1 involves a free-radical mechanism. Describe the stepwise mechanism, by giving equations to represent the initiation, propagation	[4]
	and	termination steps.	
e.	The	mechanism in reaction 2 is described as S _N 2. Explain the mechanism of this reaction using curly arrows to show the movement of electron	[3]
	pairs	s, and draw the structure of the transition state.	
f.	Ther	$ m e$ are four structural isomers with the molecular formula $ m C_4H_9Br$. One of these structural isomers exists as two optical isomers. Draw	[2]
	diag	rams to represent the three-dimensional structures of the two optical isomers.	
g.	(i)	Deduce the rate expression for the reaction.	[9]
	(ii)	Determine the value of the rate constant for the reaction and state its units.	
	(iii)	State the name of isomer X and explain your choice.	
	(iv)	State equations for the steps that take place in the mechanism of this reaction and state which of the steps is slow and which is fast.	

a.i. Ethanol is a primary alcohol that can be oxidized by acidified potassium dichromate(VI). Distinguish between the reaction conditions needed to [2] produce ethanal and ethanoic acid.

Ethanal:

a.ii.Determine the oxidation number of carbon in ethanol and ethanal.

Ethanol:

Ethanal:

a.iiiDeduce the half-equation for the oxidation of ethanol to ethanal.	[1]
a.ivDeduce the overall redox equation for the reaction of ethanol to ethanal with acidified potassium dichromate(VI).	[2]
b. Ethanol can be made by reacting aqueous sodium hydroxide with bromoethane.	[4]

Explain the mechanism for this reaction, using curly arrows to represent the movement of electron pairs.

c.i. Determine the orders of reaction of the reactants and the overall rate expression for the reaction between 2-bromobutane and aqueous sodium [2]

hydroxide using the data in the table.

Experiment	[NaOH] / mol dm ⁻³	[C₄H₃Br] / mol dm ⁻³	Rate / mol dm ⁻³ s ⁻¹
1	1.00	1.00	1.66 × 10⁻³
2	0.50	1.00	8.31 × 10 ⁻⁴
3	0.25	0.25	1.02 × 10 ⁻⁴
4	1.00	0.50	8.29 × 10 ⁻⁴

c.ii.Determine the rate constant, k , with its units, using the data from experiment 3.	[2]
c.iiildentify the molecularity of the rate-determining step in this reaction.	[1]
d.i.2-bromobutane exists as optical isomers.	[1]
State the essential feature of optical isomers.	
d.ii2-bromobutane exists as optical isomers.	[2]
Outline how a polarimeter can distinguish between these isomers.	
f. Describe the formation of σ and π bonds in an alkene.	[2]
g. The two most abundant isotopes of bromine have the mass numbers 79 and 81.	[2]

Calculate the relative abundance of ⁷⁹Br using table 5 of the data booklet, assuming the abundance of the other isotopes is negligible.

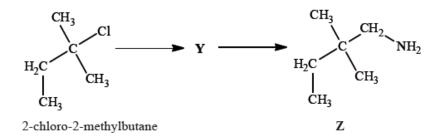
2-methylbutan-2-ol, $(CH_3)_2C(OH)CH_2CH_3$, is a liquid with a smell of camphor that was formerly used as a sedative. One way of producing it starts with 2-methylbut-2-ene.

As well as 2-methylbutan-2-ol, the reaction also produces a small quantity of an optically active isomer, X.

2-methylbutan-2-ol can also be produced by the hydrolysis of 2-chloro-2-methylbutane, $(CH_3)_2 CClC_2H_5$, with aqueous sodium hydroxide.

2-chloro-2-methylbutane contains some molecules with a molar mass of approximately 106 g mol^{-1} and some with a molar mass of approximately 108 g mol^{-1} .

2-chloro-2-methylbutane can also be converted into compound **Z** by a two-stage reaction via compound **Y**:



a. State the other substances required to convert 2-methylbut-2-ene to 2-methylbutan-2-ol.	[2]
b. Explain whether you would expect 2-methylbutan-2-ol to react with acidified potassium dichromate(VI).	[2]
c.i. State what is meant by optical activity.	[1]
c.ii.State what optical activity indicates about the structure of the molecule.	[1]
c.iiiOptical activity can be detected using a polarimeter. Explain how this works.	[3]
c.ivDeduce the structural formula of X.	[1]
d. Explain why 2-methylbut-2-ene is less soluble in water than 2-methylbutan-2-ol.	[2]
e.i. Explain the mechanism of this reaction using curly arrows to represent the movement of electron pairs.	[4]
e.ii.State the rate expression for this reaction and the units of the rate constant.	[2]
e.iiiSuggest why, for some other halogenoalkanes, this hydrolysis is much more effective in alkaline rather than in neutral conditions.	[1]
f.i. Outline why there are molecules with different molar masses.	[1]
g.i. Draw the structure of Y .	[1]
g.iiState the reagent and any catalyst required for both the formation of $\bf Y$ and the conversion of $\bf Y$ into $\bf Z$.	[3]

Formation of Y:

Conversion of Y into Z:

There are several structural isomers with the molecular formula $C_5H_{11}Br. \label{eq:constraint}$

All the isomers react when warmed with a dilute aqueous solution of sodium hydroxide according to the equation below.

 $\rm C_5H_{11}Br + NaOH \rightarrow C_5H_{11}OH + NaBr$

- a. Deduce the name of **one** of the isomers which can exist as enantiomers and draw three-dimensional representations of its **two** enantiomers. [3]
 b.i. The reaction with 1-bromopentane proceeds by an S_N2 mechanism. Describe this mechanism using structural formulas and curly arrows to represent the movement of electron pairs.
 b.ii. The reaction with 2-bromo-2-methylbutane proceeds by an S_N1 mechanism. Describe this mechanism using structural formulas and curly [3]
- arrows to represent the movement of electron pairs.
- b.iiExplain why 1-bromopentane reacts by an $S_N 2$ mechanism whereas 2-bromo-2-methylbutane reacts by an $S_N 1$ mechanism. [3]
- b.ivExplain whether the boiling point of 1-bromopentane will be higher, lower or the same as that of 2-bromo-2-methylbutane. [3]
- b.v.The product $C_5H_{11}OH$ formed from the reaction with 1-bromopentane is warmed with ethanoic acid in the presence of a few drops of [2] concentrated sulfuric acid. State the name of the type of reaction taking place and the structural formula of the organic product.

 $25.0 \ \mathrm{cm^3}$ of $0.200 \ \mathrm{mol} \ \mathrm{dm^{-3}}$ ethanoic acid was added to $30.0 \ \mathrm{cm^3}$ of a $0.150 \ \mathrm{mol} \ \mathrm{dm^{-3}}$ sodium hydrogencarbonate solution, $\mathrm{NaHCO}_3(\mathrm{aq})$.

The molar mass of a volatile organic liquid, **X**, can be determined experimentally by allowing it to vaporize completely at a controlled temperature and pressure. 0.348 g of **X** was injected into a gas syringe maintained at a temperature of 90 °C and a pressure of 1.01×10^5 Pa. Once it had reached equilibrium, the gas volume was measured as 95.0 cm³.

Bromoethane, CH_3CH_2Br , undergoes a substitution reaction to form ethylamine, $CH_3CH_2NH_2$.

Many organic compounds exist as stereoisomers.

- a. Outline how electrical conductivity can be used to distinguish between a $0.200 \text{ mol dm}^{-3}$ solution of ethanoic acid, CH_3COOH , and a [1] $0.200 \text{ mol dm}^{-3}$ solution of hydrochloric acid, HCl.
- b. (i) State an equation for the reaction of ethanoic acid with a solution of sodium hydrogencarbonate. [5]
 - (ii) Determine which is the limiting reagent. Show your working.

- (iii) Calculate the mass, in g, of carbon dioxide gas produced.
- c. (i) Determine the amount, in mol, of **X** in the gas syringe.

- (ii) Calculate the molar mass of X.
- d.i. Deduce the mechanism for the reaction using equations and curly arrows to represent the movement of electron pairs. [3]
 e. (i) Outline the meaning of the term *stereoisomers*. [6]
 - (ii) Draw the structures of the two stereoisomers of dichloroethene, $C_2H_2Cl_2$.
 - (iii) Explain why this type of stereoisomerism exists in $C_2H_2Cl_2$.
 - (iv) Draw the structures of the two stereoisomers of 1-chloro-1-fluoroethane, C₂H₄FCl, showing the relationship between them.
 - (v) Outline how the two isomers of C_2H_4FCl could be distinguished from each other.

Buta-1,3-diene can be hydrogenated to produce butane, according to the reaction below.

$$\mathrm{C_4H_6(g)} + \mathrm{2H_2(g)}
ightarrow \mathrm{C_4H_{10}(g)}$$

a. State the conditions necessary for this reaction.

- b. Determine the standard enthalpy change of reaction, ΔH^{Θ} , in kJ mol⁻¹, at 298 K for the hydrogenation reaction, using Table 11 of the Data [1] Booklet.
- c. Calculate the standard free energy change, ΔG^{Θ} , in kJ mol⁻¹, at 298 K for the hydrogenation reaction, using Table 11 of the Data Booklet. [1]
- d. (i) Determine the standard entropy change of the reaction, ΔS^{Θ} , at 298 K, in kJ K⁻¹mol⁻¹, using your answers from (b) and (c). [8]

[2]

(ii) Explain why the standard entropy change for the hydrogenation of buta-1,3-diene has a negative sign.

(iii) Predict whether the hydrogenation reaction becomes more or less spontaneous as the temperature increases.

(iv) Determine the temperature, in K, at which the spontaneity changes.

(v) Determine the standard entropy, S^{Θ} , for hydrogen in J K⁻¹mol⁻¹, using Table 11 of the Data Booklet and your answer for (d)(i).

The photochemical chlorination of methane can occur at low temperature.

The overall equation for monochlorination of methane is:

 $CH_4(g) + Cl_2(g) \rightarrow CH_3Cl(g) + HCl(g)$

Calculate the standard enthalpy change for the reaction, ΔH^{θ} , using section 12 of the data booklet.

This question is about ethene, C_2H_4 , and ethyne, C_2H_2 .

a.i. Ethyne, like ethene, undergoes hydrogenation to form ethane. State the conditions required.	[2]
a.ii.Outline the formation of polyethene from ethene by drawing three repeating units of the polymer.	[1]
b. Ethyne reacts with chlorine in a similar way to ethene. Formulate equations for the following reactions.	[2]

One mole of ethyne reacts with one mole of chlorine: One mole of benzene reacts with one mole of chlorine:

c.i. Under certain conditions, ethyne can be converted to benzene.

Determine the standard enthalpy change, ΔH^{\odot} , for the reaction stated, using section 11 of the data booklet.

$$3C_2H_2(g) \rightarrow C_6H_6(g)$$

c.ii.Determine the standard enthalpy change, ΔH^{Θ} , for the following similar reaction, using ΔH_{f} values in section 12 of the data booklet. [2]

$$3C_2H_2(g) \rightarrow C_6H_6(I)$$

c.iiiExplain, giving two reasons, the difference in the values for (c)(i) and (ii). If you did not obtain answers, use -475 kJ for (i) and -600 kJ for (ii). [2]

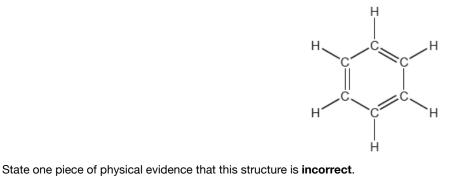
c.ivCalculate the standard entropy change, ΔS^{Θ} , in J K⁻¹, for the reaction in (ii) using section 12 of the data booklet.

c.v.Determine, showing your working, the spontaneity of the reaction in (ii) at 25 °C.

d. One possible Lewis structure for benzene is shown.

Benzene is an aromatic hydrocarbon.

- a. Discuss the physical evidence for the structure of benzene. [2] [1]
- b. State the typical reactions that benzene and cyclohexene undergo with bromine.



[2]

[1]

[1]

[3]

	Benzene:	
	Cyclohexene:	
c.	State the reagents used to convert benzene to nitrobenzene and the formula of the electrophile formed.	[2]
d.	Explain the mechanism for the nitration of benzene, using curly arrows to show the movement of electron pairs.	[4]
e.	State the reagents used in the two-stage conversion of nitrobenzene to aniline.	[2]

This question is about the reactions of halogenoalkanes.

a. Compare and contrast the mechanisms by which 1-chlorobutane, CH₃CH₂CH₂CH₂CH₂CI, and 2-chloro-2-methylpropane, (CH₃)₃CCl, react with [3] aqueous sodium hydroxide, giving two similarities and one difference.

Two similarities:	
One difference:	

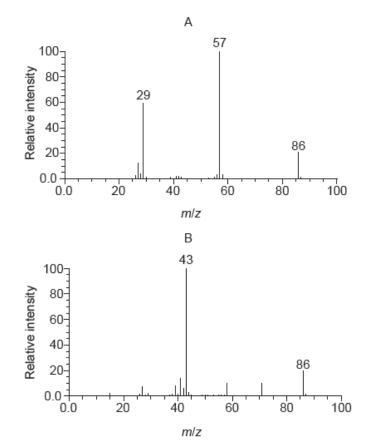
b. Outline why the rate of reaction of the similar bromo-compounds is faster.	[1]
c.i. State the organic product of the reaction between 1-chlorobutane, $CH_3CH_2CH_2CH_2CI$, and aqueous sodium hydroxide.	[1]
c.ii.Suggest how this product could be synthesized in one step from butanoic acid.	[1]
c.iiiDeduce the name of the class of compound formed when the product of (c)(i) reacts with butanoic acid.	[1]

A straight chain molecule of formula C₅H₁₀O contains a carbonyl group. The compound cannot be oxidized by acidified potassium dichromate(VI) solution.

A tertiary halogenoalkane with three different alkyl groups, (R₁R₂R₃)C-X, undergoes a S_N1 reaction and forms two isomers.

a.i. Deduce the structural formulas of the two possible isomers.

a.ii.Mass spectra **A** and **B** of the two isomers are given.



[Source: NIST Mass Spec Data Center, S.E. Stein, director, "Mass Spectra" in *NIST Chemistry WebBook*, NIST Standard Reference Database Number 69, Eds. P.J. Linstrom and W.G. Mallard, National Institute of Standards and Technology, Gaithersburg MD, 20899, doi:10.18434/T4D303, (retrieved May 31, 2018).]

Explain which spectrum is produced by each compound using section 28 of the data booklet.

b.i.State the type of bond fission that takes place in a $S_{N}\mathbf{1}$ reaction.

[2]

[2]

[1]

b.ivSuggest, giving a reason, the	he percentage of each isomer from the S_N 1 reactio	n.
-----------------------------------	---	----

c. Nitrobenzene, $C_6H_5NO_2$, can be converted to phenylamine via a two-stage reaction.

In the first stage, nitrobenzene is reduced with tin in an acidic solution to form an intermediate ion and tin(II) ions. In the second stage, the intermediate ion is converted to phenylamine in the presence of hydroxide ions.

Formulate the equation for each stage of the reaction.

Shape:

Stage one: Stage two:

The Bombardier beetle sprays a mixture of hydroquinone and hydrogen peroxide to fight off predators. The reaction equation to produce the spray

can be written as:

 $\begin{array}{ll} C_6H_4(OH)_2(aq) + H_2O_2(aq) & \rightarrow C_6H_4O_2(aq) + 2H_2O(l) \\ \mbox{hydroquinone} & \mbox{quinone} \end{array}$

b.i. Hydrogenation of propene produces propane. Calculate the standard entropy change, ΔS^{θ} , for the hydrogenation of propene.

[2]

[2]

[2]

Formula	S ^e / J K ⁻¹ mol ⁻¹
H ₂ (g)	+131
$C_3H_6(g)$	+267
$C_3H_8(g)$	+270

[2]

[1]

[3]

b.ii. The standard enthalpy change, ΔH^{θ} , for the hydrogenation of propene is -124.4 kJ mol⁻¹. Predict the temperature above which the

hydrogenation reaction is not spontaneous.

This question is about carbon and chlorine compounds.

a. Ethane, C_2H_6 , reacts with chlorine in sunlight. State the type of this reaction and the name of the mechanism by which it occurs.

Type of reaction:	
Mechanism:	

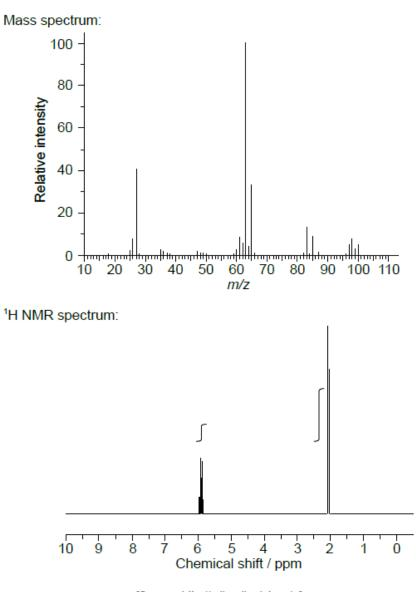
b.i. Formulate equations for the two propagation steps and one termination step in the formation of chloroethane from ethane.

Two propagation steps:			
One termination step:			

b.iiDeduce the splitting patterns in the ¹ H NMR spectrum of C_2H_5CI .	[1]
b.iiiExplain why tetramethylsilane (TMS) is often used as a reference standard in ¹ H NMR.	[2]
c.i. One possible product, X , of the reaction of ethane with chlorine has the following composition by mass:	[2]
carbon: 24.27%, hydrogen: 4.08%, chlorine: 71.65%	

Determine the empirical formula of the product.

compound.



[Source: http://sdbs.db.aist.go.jp]

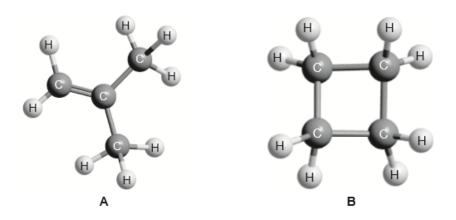
[1]

c.iiiWhen the product \mathbf{X} is reacted with NaOH in a hot alcoholic solution, C₂H₃Cl is formed. State the role of the reactant NaOH other than as a [1]

nucleophile.

d. Chloroethene, C_2H_3Cl , can undergo polymerization. Draw a section of the polymer with three repeating units.

Compound ${\bf A}$ and compound ${\bf B}$ are hydrocarbons.



a. (i) State the term that is used to describe molecules that are related to each other in the same way as compound A and compound B. [3]
(ii) Suggest a chemical test to distinguish between compound A and compound B, giving the observation you would expect for each.
Test:

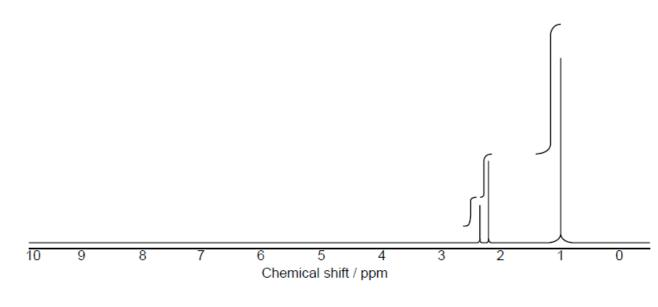
Observation with A:

Observation with B:

- b. Outline how you could use the IR spectra of compounds **A** and **B** and section 26 of the data booklet to identify them. [1]
- c. Two signals occur in the ¹H NMR spectrum of compound **A**. Deduce their expected chemical shift and their splitting pattern, using section 27 of [2] the data booklet.

Signal	1	2
Chemical shift / ppm		
Splitting pattern		

A compound with a molecular formula $C_7H_{14}O$ produced the following high resolution ¹H NMR spectrum.



a.i. Deduce what information can be obtained from the ¹H NMR spectrum.

Number of hydrogen environments:	
Ratio of hydrogen environments:	
Splitting patterns:	

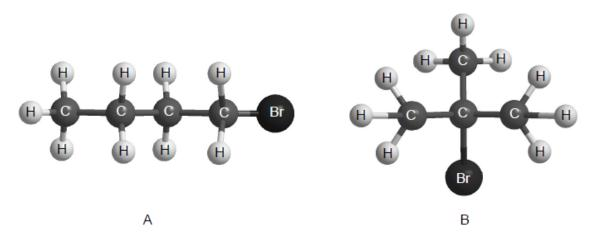
a.ii.Identify the functional group that shows stretching at 1710 cm⁻¹ in the infrared spectrum of this compound using section 26 of the data booklet [1] and the ¹H NMR.

a.iiiSuggest the structural formula of this compound.	[2]
b.i.Bromine was added to hexane, hex-1-ene and benzene. Identify the compound(s) which will react with bromine in a well-lit la	aboratory. [1]
b.iiDeduce the structural formula of the main organic product when hex-1-ene reacts with hydrogen bromide.	[1]
c.i. State the reagents and the name of the mechanism for the nitration of benzene.	[2]
Reagents:	7

Name of mechar	nism:	

c.ii.Outline, in terms of the bonding present, why the reaction conditions of halogenation are different for alkanes and benzene.

d. Below are two isomers, A and B, with the molecular formula C_4H_9Br .



Explain the mechanism of the nucleophilic substitution reaction with NaOH(aq) for the isomer that reacts almost exclusively by an S_N^2 mechanism using curly arrows to represent the movement of electron pairs.

Phosgene, COCl₂, is usually produced by the reaction between carbon monoxide and chlorine according to the equation:

$CO(g) + Cl_2(g) \rightleftharpoons COCl_2(g)$

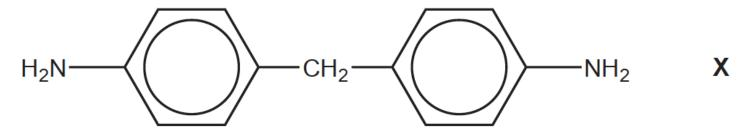
- a. (i) Deduce the equilibrium constant expression, K_c , for this reaction.
 - (ii) At exactly 600°C the value of the equilibrium constant is 0.200. Calculate the standard Gibbs free energy change, ΛG^{\ominus} , for the

reaction, in kJ, using sections 1 and 2 of the data booklet. State your answer to three significant figures.

(iii) The standard enthalpy change of formation of phosgene, ΔH_f^{Θ} , is –220.1kJmol⁻¹. Determine the standard enthalpy change, ΔH^{Θ} , for the forward reaction of the equilibrium, in kJ, using section 12 of the data booklet.

(iv) Calculate the standard entropy change, ΔS^{Θ} , in JK⁻¹, for the forward reaction at 25°C, using your answers to (a) (ii) and (a) (iii). (If you did not obtain an answer to (a) (ii) and/or (a) (iii) use values of +20.0 kJ and -120.0 kJ respectively, although these are not the correct answers.)

b. One important industrial use of phosgene is the production of polyurethanes. Phosgene is reacted with diamine X, derived from phenylamine. [8]



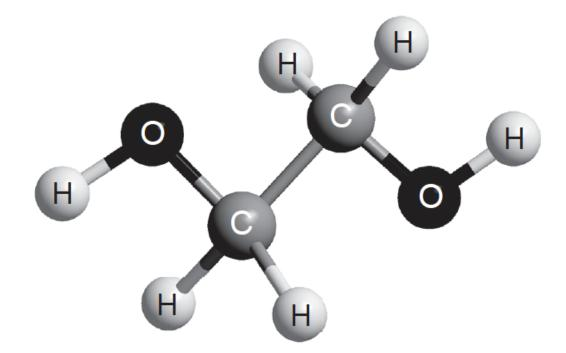
(i) Classify diamine **X** as a primary, secondary or tertiary amine.

(ii) Phenylamine, C₆H₅NH₂, is produced by the reduction of nitrobenzene, C₆H₅NO₂. Suggest how this conversion can be carried out.

(iii) Nitrobenzene can be obtained by nitrating benzene using a mixture of concentrated nitric and sulfuric acids. Formulate the equation for the equilibrium established when these two acids are mixed.

(iv) Deduce the mechanism for the nitration of benzene, using curly arrows to indicate the movement of electron pairs.

[8]



(i) State the name, applying IUPAC rules, of compound **Z** and the class of compounds to which it belongs.

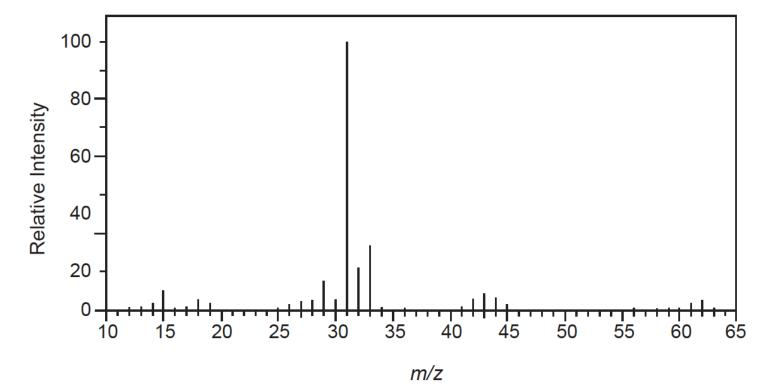
Name:

Class:

(ii) Deduce the number of signals you would expect to find in the ¹H NMR spectrum of compound **Z**, giving your reasons.

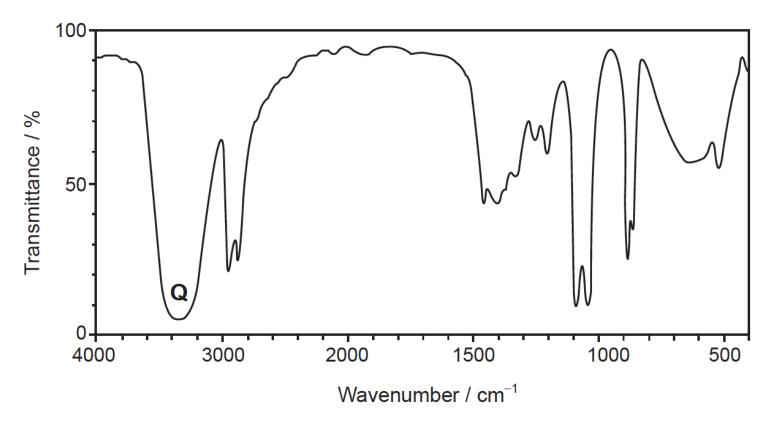
The mass spectrum and infrared (IR) spectrum of compound Z are shown below:

Mass spectrum



[Source: http://sdbs.db.aist.go.jp]

IR spectrum



[Source: http://sdbs.db.aist.go.jp]

(iii) Identify the species causing the large peak at m/z=31 in the mass spectrum.

(iv) Identify the bond that produces the peak labelled ${f Q}$ on the IR spectrum, using section 26 of the data booklet.

d. Phenylamine can act as a weak base. Calculate the pH of a 0.0100 mol dm⁻³ solution of phenylamine at 298K using section 21 of the data [4] booklet.